# RECENT ADVANCES IN THERAPEUTICS

**ATOPIC DERMATITIS** 

MIGRAINE

**IMMUNOTHERAPY FOR CANCER** 

**ATMP DRUGS** 

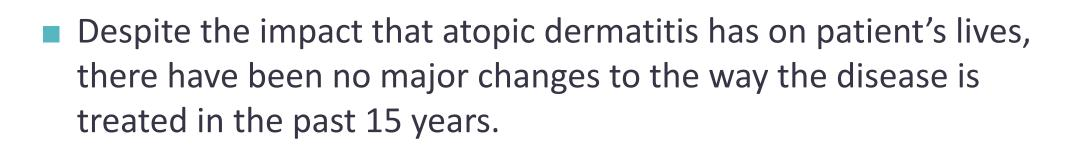
**URINARY INCONTINENCE** 

**MISCELLANEOUS BREAKTHROUGHS** 

MEDICAL UPDATE GROUP SADECK VAWDA **October 2022** 



# 1. ATOPIC DERMATITIS



Three new medicines herald a new era in its management

## NEW DRUGS IN THE MANAGEMENT OF ATOPIC DERMATITIS

Dupilumab, a biologic for moderate to severe disease (Dupixent).

Crisaborole, a topical small molecule for milder disease (Eucrisa).

Baricitinib, a Janus kinase inhibitor

#### THE NEED FOR NEW TREATMENT

- Prevalence (30% children, 10% adults)
- Prevalence 3-fold since the 1950s
- An important proportion of patients is not controlled even with systemic treatment
- Quality of life poor, distressing disease
- Patients 3 times more likely to suffer depression

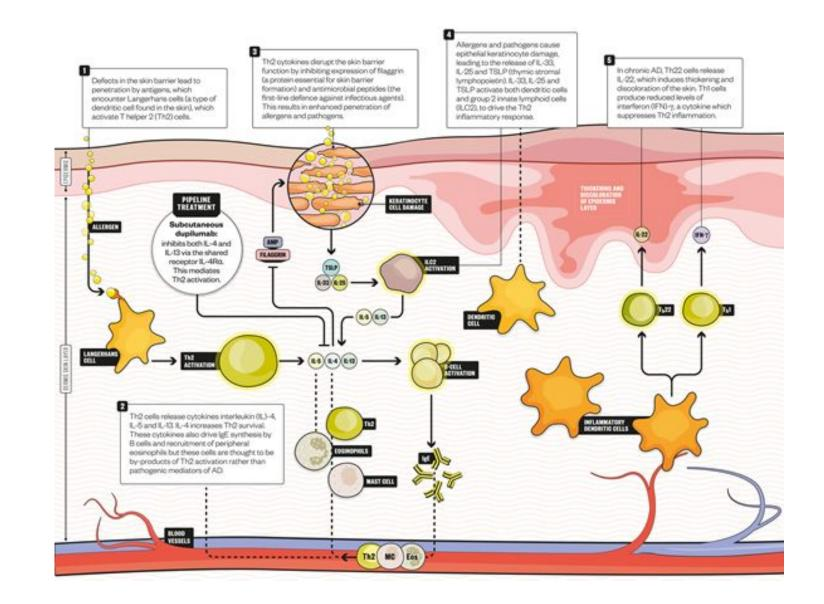
## **ATOPIC DERMATITIS**

Two main pathological elements: Impaired skin barrier function and immune dysfunction

- Emollients target skin barrier function
- Steroids, calcineurin inhibitors, systemic immunosuppression target the immune dysfunction

Treatment applied to the skin often used sub optimally (not enough application/ not as frequent).

- A new drug for atopic dermatitis (eczema)
- Anticipated as a revolutionary treatment for patients with severe eczema.
- Targets the Th2 pathway to inhibit the inflammatory response(release of cytokines-interleukins)that drives atopic dermatitis
- Injection (SC Route)
- Mode of action inhibition of interleukin (IL)4 receptor alpha



Safety and efficacy established in 3 placebo-controlled trials involving 2119 patients with moderate to severe atopic dermatitis not properly controlled by topical medication.

After 16 weeks of treatment, the dupilumab arm of the trial achieved a great response and was defined as having clear or "almost clear" skin as well as reduction in itching.

#### **Common Side Effects**

Injection Site Reactions Cold Sores Redness, Swelling and Itching around the eyes

#### **Dosing and administration**

- Indicated for children above 6 years
- Subcutaneous injection every 2 weeks

- USFDA/EMEA approval
- Heralded as a breakthrough therapy changing the lives of eczema patient
- Expansion of its indications: in asthma with eosinophilic phenotype/oral corticosteroid dependent asthma, chronic rhinosinusitis with nasal polyps, and esonophilic esophagitis.
- Approved in children aged 6 years and older, studies ongoing 6 months-5 years
- A 2<sup>nd</sup> biological drug (tralokinumab also approved (interleukin 13 inhibitor)

Indicated in patients aged 6 years and above with moderate to severe atopic dermatitis not adequately controlled by topical preparations or when these therapies are not advisable

Can be used with or without topical steroids

#### CRISABOROLE

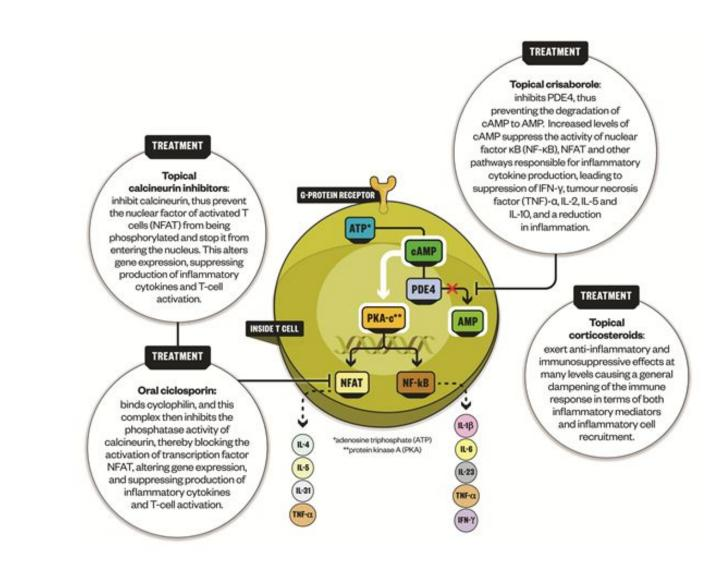
In mild to moderate dermatitis in patients 3 months and older

□ Topical treatment (non-steroidal ointment – twice daily application)

 $\Box$  Inhibition of phosphodiesterase 4  $\longrightarrow$  role in atopic dermatitis

□ Reduces the level of a number of cytokines involved in atopic dermatitis

□ Suppresses the immune system activation



#### CRISABOROLE

- No serious adverse events
- Main side effect: burning/stinging at site of application
- Effectiveness shown in phase III trials concluded in the US
- Approved by FDA
- Should fill the niche that steroids and calcineurin inhibitors currently leave open resulting from fears over side effect.

## JANUS KINASE (JAK) INHIBITORS IN ATOPIC DERMATITIS

Baricinitib (OLUMIANT)

Adrocitinib (CIBINQO)

Upadacitinib (RINVOQ)

Small molecules, Oral therapy.

## JANUS KINASE (JAK) INHIBITORS IN ATOPIC DERMATITIS

- The JAK family of Tyrosine Kinases include 4 members (JAK1, JAK2, JAK3, TYK2), depending on their selectivity for one or several JAKs
- Janus Kinases (JAKs) are enzymes that transduce intra cellular signals from cell surface receptors for a number of cytokines and growth factors involved in haematopoiesis, inflammation and immune function.
- Exert a broad immunopharmacological impact.
- 3 products approved in AD
  - Dual inhibitors (baricitinib) JAK1/JAK2 inhibitor
  - JAK1 inhibitor (abrocitinib, upadacitinib)

## **BARICITINIB (OLUMIANT)**

- Approved by EMA
- Indications: AD, Rheumatoid Arthritis, Alopecia Areata
- Oral therapy
- Approved as EUA for treating severe COVID-19 patients who require breathing help.
- Also indicated in some other autoimmune disorders: RA, alopecia aerata

## BARICITINIB

- Indicated for treatment of moderate to severe Atopic Dermatitis in adult patients who are candidates for system therapy.
- Recommended dose is 4mg once daily.
- Consideration should be given to discontinuing treatment for patients who show no evidence of therapeutic benefit after 8 weeks.
- Efficacy can be enhanced when given with topical corticosteroids.

## BARICITINIB

- Serious infections have occurred in patients receiving baricitinib
- Avoid use in patients with know active tuberculosis
- Avoid use of live vaccines
- We need to consider the risks and benefits prior to initiating therapy in patients with chronic or recurrent infection / acute infection
- Closely monitor patients for infections during therapy: UTI, herpes zoster, pneumonia, etc.
- Thrombosis
- Blood screening prior to initiation (neutropenia, etc).



Two other Janus Kinase inhibitors now recommended by NICE for moderate to severe atopic dermatitis in adults and young people > 12 years

Abrocitinib and upadacitinib



# 2. MIGRAINE

#### MIGRAINE

- □ Affects around 15% of patients worldwide
- □ Majority of patients with acute migraines has episodic migraines (< 15 headache/month and lasts 4-72 hours).
  - 2-3 attacks/month
- □ 3% of patients → chronic migraine > 15 headache days/month
- □ Typical symptoms: headache/ Nausea/ Vomiting/ Photophobia, etc.
- No specific diagnostic tests/diagnosis on patient history
- Prodrome stage(yawning, irritability, mood changes, etc), then headache with or without aura( neurological symptoms-visual, motor)

### PATHOPHYSIOLOGY

#### Unknown

- Characterised by dysfunction of sensory processing
- Vasodilation?
- Neurogenic inflammation?
- Gene mutations/genetic component

#### **MIGRAINE MANAGEMENT**

- Acute treatment: control symptoms and improve quality of life
   Start with simple analgesia, escalate to 5HT1 agonist if treatment failure.
   Anti-emetics in patients with nausea/vomiting associated with migraine.
- Prophylaxis for patients with chronic migraine.
   Choice of drug based on patient's co-morbidities and side effects profile.
   Reduce number, severity and duration of migraine attacks

#### MIGRAINE

#### **Trigger Factors**

- Diet( Spicy food ,alcohol, cheese)
- Change in habit (missing meals, sleep, long distance travel, etc)
- Stress
- Hormonal changes (menstruation)
- Strenuous exercise or routine physical activity.

Lifestyle changes should be encouraged in order to avoid triggers where possible.

Behavioural(relaxation), physical therapy : (physio, neuromodulation, etc) useful.

#### MIGRAINE

#### **Available Treatment**

- Simple analgesia( paracetamol/NSAIDS)
- Ergotamine based formulations- cerebral vasoconstriction
- 5HTI B and D receptor agonists (triptans)- SC, oral, nasal-Significant pain relief -30% of non responders. Not to be used in cardiovascular patients
- Anti-emetics can be used in patients with nausea and vomiting
- Prophylaxis for chronic migraine: propranolol, amitriptyline, topiramate, sodium valproate, botulinum toxin, etc.
- Pregnancy (paracetamol)
- Codeine not to be used (gastric stasis)

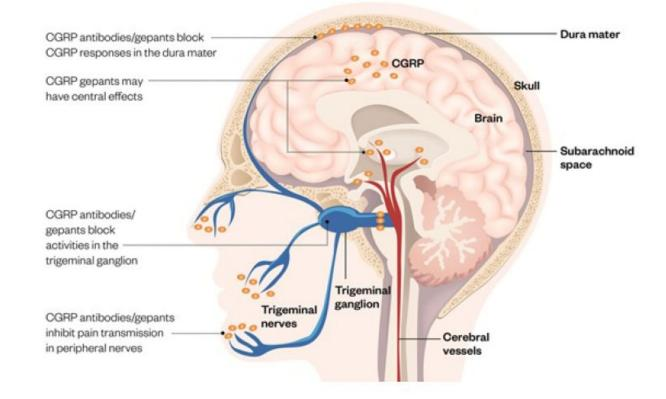
#### **MIGRAINE – THE CGRP STORY**

- Several drugs that target calcitonin gene-related peptide (CGRP), a small protein that acts as a neurotransmitter have shown promises in various clinical trials.
- Research has shown high levels (CGRP) during migraine attacks.
- CGRP blockers establish a new frontier in migraine management
- Vascular Theory v/s Neuronal Theory

#### TWO TYPES OF CGRP BLOCKERS

Monoclonal antibodies

Small molecules (gepants)



# **ERENUMAB (AIMOVIG)**

# is the first Monoclonal Antibody (CGRP blocker) approved for migraine

- USFDA/EMEA approval
- Blocks CGRP
- Injectable drug
- Effectiveness supported by 3 placebo controlled trials
- Novel option for reducing the number of days with migraine, a painful and often debilitating condition.

#### **Mechanism of action:**

- Binds to CGRP receptor and antagonizes CGRP receptor function.
- CGRP is involved in the pathophysiology of migraine through nociceptive mechanism in the trigeminovascular system.

**Dosing and administration:** 

- 70mg once monthly (SC injection)
- May increase to 140mg (2 injections for some patients)
- Preventive treatment in patients with at least 4 migraine days/month

- Efficacy of Erenumab as a preventive treatment of episodic or chronic migraine was assessed in 3 randomized, double blind, placebo-controlled studies.

  - 1 trial --> chronic migraine
- Patients with a history of migraine, with or without aura Duration 3-6 months Average age: 42 years

#### **<u>Results</u>** (Efficacy)

- Patient with chronic migraine
- Patient with episodic migraine

average reduction of average reduction of



#### Adverse events

- Most common (≥ 3% incidence) : injection site reactions, constipation
- No contraindications

#### Use in specific population

- No adequate data in pregnant women/lactation
- Safety not established in children
- Elderly (not studied)

- Offers patients a new option in reducing migraine days
- Safe profile

#### Limitation

Cost- 600 USD /dose

## **OTHER CGRP BLOCKERS**

### Three other CGRP blockers approved recently(monoclonal antibodies):

- Fremanezumab (Ajovy)
- Galcanezumab (Emgality)
- Epitinezumab (Vyepti)

## **SMALL MOLECULES-GEPANTS**

#### **RIMEGEPANT (NURTEC)**

- A new oral drug for management of migraine.
- Calcitonin gene related peptide antagonist for management of acute migraine.

## RIMEGEPANT

- US FDA approval
- Orally disintegrating tablet for sublingual/oral use
- Single oral dose
- Fast acting (within one hour)
- Sustained efficacy (lasts up to 24 hours)
- Adverse effects: Nausea, UTI.
- Also indicated in migraine prevention- on alternate days

Ubrogepant (Ubrelvy) and Atogepant (Qulipta) recently approved

## LASMIDITAN (A DITAN) (REYVOW)

- New class of oral drugs (ditans) to treat acute migraine
- First of this class to hit the market in February 2021
- 5HT1-F agonist, one dose per 24 hours
- May be recommended when a triptan fails or due to risks of co-morbidities (no vasoconstrictions so safer with people with heart problems)
- Common side effects: dizziness, tiredness, numbness (advise not to drive/operate machinery within 8 hours of dose)
- Controlled drug (addiction issues)

### **IMMUNOTHERAPY FOR CANCER**

### Definition: Use of body's own immune system to fight disease.

Immuno-Oncology: Specifically targeted to fight cancer

## **IMMUNO-ONCOLOGY**

Under normal circumstances, our immune system is able to destroy cancer cells in our body.

However, cancer cells can adapt and mutate, effectively hiding from our immune system —> development of tumours.

Immuno-Oncology —> mobilising lymphocytes to recognise and eliminate cancer cells using the body's immune system.

### **THERAPIES FOR CANCER**

- Surgery
- Radiotherapy
- Chemotherapy
- Targeted therapies (e.g. transtuzumbab in breast cancer(HER2), imatinib in CML)
- Immunotherapy hailed as the 5<sup>th</sup> pillar to combat cancer

### **IMMUNO-ONCOLOGY THERAPY**

Allows cancer cells to be targeted, leaving the rest of the body unharmed.

 Fewer limitations (applicable to tumours at all staged with much higher efficiency and durability).

## **4 TYPES OF IMMUNO-ONCOLOGY THERAPY**

- Cellular Therapy (e.g Car T Cell Therapy)
- Monoclonal Antibodies+ ADCs

Immune checkpoint inhibitors

Cancer Vaccines

Engineering patients' immune cells to treat their cancers

Has captured the attention of researchers in small clinical trials, in patients with advanced blood cancers.

 Remarkable responses in some patients from whom all other treatments were ineffective.

## Two Car T Therapies were approved by USFDA since 2019

- One for the treatment of children with acute lymphoblastic leukemia (ALL) Kymriah
- One for the treatment of adults with advanced lymphomas Yescarta

Recently approved (Tecartus, Breyanzi, Abecma, Carvykti)

- Equivalent of giving patients a living drug
- Back bone of CAR T Cells is T Cells (Workhorses of the immune system.
   Critical role in orchestrating the immune response and killing cells infected by pathogens).

- Therapy consists of drawing blood from patients and separating out the T cells.
- Next using a disarmed virus, the T cells are genetically engineered to produce receptors on their surface called Chimeric Antigen Receptors or CARs.
- These receptors are synthetic molecules that allow the T cells to recognize and attached to a specific protein, antigen or tumor cells
- Once the collected T cells have been engineered to express the antigen-specific CAR, they are "expanded" in the laboratory into hundreds of millions.
- □ The final step is the infusion of the CAR T Cells into the patients.

The Engineered cells further multiply in the patient's body and with guidance from their engineered receptors, recognize and kill cancer cells.

Advances in intracellular engineering of CAR T cells have improved T cell's ability to replicate after infusion and survive longer in circulation.

To produce a Batch of CAR T cells in the laboratory takes less than 7 days.

- Initial development of CAR T cells therapies has focused largely on ALL, the most common cancer in children.
- More than 80% of children with ALL that arises in B cells the predominant type of pediatric ALL will be cured by intensive chemotherapy.
- □ For those who relapse after chemotherapy or stem cell transplant, treatment options are close to none.
- □ ALL is a leading cause of death from childhood cancer.
- In the initial trials in children with ALL not responding to existing therapies or has recurred, CAR T Cells therapy provided a complete response in 27 out of 30 patients with many patients showing no signs of recurrence long after treatment.
- □ Single treatment

- These early successes laid the foundation of a CD-19 targeted Car T-Cells therapy called Tisangenlecleucel (Kymriah) for children and adolescents with ALL.
- Many of the patients had complete and long-lasting remissions.
- Based on the trial results, FDA approved the drug in August 2019.
- There are no shortage of promising data on CAR T-cells to treat adult patients with blood cancers.
- Findings from a large trial has led to the approval of a second CAR T-Cell product (Axicabtagene Ciloleucel (Yescarta) in some patients with Lymphoma).

Results to date in Lymphomas have been incredibly successful.

- CAR T-Cell are almost certain to become a frequently used therapy for several types of Lymphomas.
- Rapid advances in and growth of Car T-Cell Therapy has exceeded all expectations.

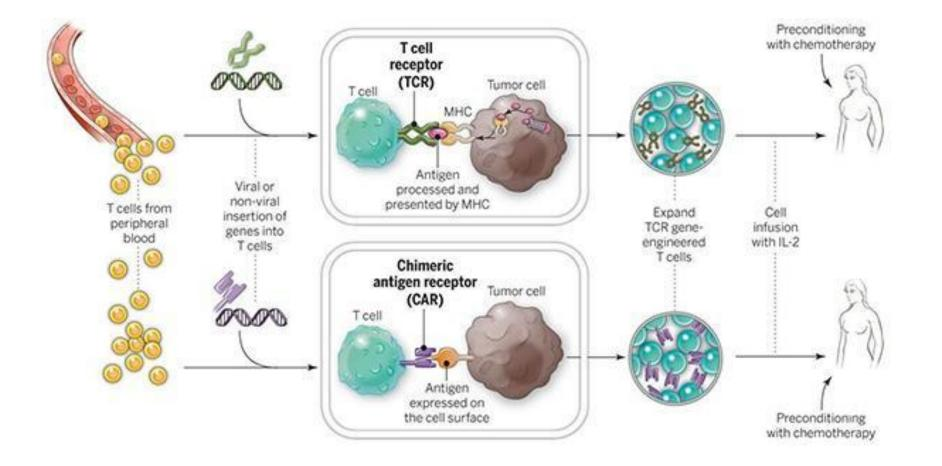
#### **Understanding/Managing Side Effects**

- Like all cancer therapies, CAR T-Cell therapy can cause several worrisome and sometimes fatal side effects.
- One of the most frequent is Cytokine Release Syndrome (CRS).
- Cytokines are released by T Cells as part of their immune duties to stimulate and direct the immune system.
- In CRS, there is a massive release of cytokines in the blood stream which can lead to dangerously high fever and precipitous drops in blood pressure.

#### **Understanding/Managing Side Effects**

- CRS is managed with standard supportive therapies including steroids
- Research has shown that patients with severe CRS had particularly high levels of 1L-6, a cytokine secreted by T-Cells.
- Tocilizumab (Actemra) which blocks 1L-6 activity resolves the problem in most patients and has become a standard therapy for severe CRS.
- Another side effect of CAR T-Cell therapy is a mass die off of B cells (B cells aplasia). B cells are killed by CAR T-Cells.
   To compensate, many patients are given immunoglobulin therapy in order to have the necessary antibodies to fight infection.
- Another potentially fatal side effect is cerebral edema.

### CarT cells are engineered to produce special receptors on their surfaces. They are then expanded in the lab and returned to the patient.



#### The Future

- Research is continuing at a swift pace. Mostly in patients with blood cancers.
- The number of trials has expanded exponentially (>180).
- Antigen targets for Car-T Cell therapy have been identified in other blood cancers including multiple myeloma.

#### The Future

- Research ongoing for solid tumors as well though there is some skepticism whether it will have the same success.
- Finding suitable antigens to target on solid tumors is a challenge
- Majority of tumor antigen in solid tumors reside inside tumor cells out of reach of CAR, which can only target surface antigens.
- Another line of research is to use cells not collected from the patient but from healthy donors – "off the shelf approach"
- The future looks bright for CAR T-Cell therapy.

### **MONOCLONAL ANTIBODIES**

Many MABs treatment have been approved in recent years

e.g transtuzumab (Herceptin) in breast cancer alemtuzumab (Campath) in leukemia rituximab (Rituxan) in leukemia/lymphoma cetuximab (erbitux) in colorectal cancer

This type of immuno-Oncology therapy works by engineering antibodies to target tumour associated antigens.

### ADCS(ANTIBODY DRUG CONJUGATES)

- Chemotherapy has a significant clinical benefit for many tumours, but it has low selectivity with potential toxic side effects
- Antibody drug conjugates(ADCs) are a promising cancer treatment that includes delivering cytotoxic drugs to specific tumour cells that exhibit specific antigens.
- The antibody, cytotoxic agent and linker are the three primary structural units of an ADC
- ADCs are expected to provide powerful therapeutic modalities against various cancers by combining the selectivity of monoclonal antibodies(mAbs) and the efficacy of various chemotherapeutics
- To date 14 ADCs have received market approval and more than 100 are in pre-clinical and clinical trials

### ADCS(SOME EXAMPLES)

- Adcetris( Brentuximab vedotin)- Classical Hodgkin Lymphoma, certain T-cell lymphomas
- Kadclya( ado-transtuzumab emtansine)-HER2 positive metastatic breast cancer/early breast cancer
- Enhertu(fam-transtuzumab deruxtecan –nxki)-HER2+ metastatic breast cancer ,HER2 low metastatic breast cancer, HER2+ metastatic stomach cancer and HER2mutant metastatic lung cancer)

### **IMMUNE CHECK POINTS**

- Brilliance of the immune system -> tell the difference between normal and foreign/harmful cells

Tumours interfere with these signals to hide from immune responses.

### **IMMUNOTHERAPY BY CHECKPOINT INHIBITION**

Profoundly changing cancer therapy

Number of indications growing at an unprecedented rate

Both in solid tumours/haematologic malignancies

Urgent need for better standardized biomarkers

## **IMMUNE CHECKPOINT INHIBITION**

- Immune checkpoint inhibitor treatment involves antibodies generated against cytotoxic T-Lymphocyte
  - Associated: Protein 4 (CTLA-4)

Programmed death receptor 1 (PD-1) or its

- LIGAND (PD-L1)
- These checkpoint proteins stop T-Cells from attacking other cells
- In Cancer, abundance of these check point proteins —> Allow them to evade the immune system.
- Inhibition of these checkpoints proteins —> Boost immune system to kill cancer cells

# IMMUNE CHECK POINT INHIBITORS USED IN CANCER TREATMENT

Product	Indications
Nivolumab (Opdivo)	Lung/Kidney/Bladder/Hodgkins Lymphoma, Head/Neck Cancer, Melanoma, Colo Rectal/Liver
Pembrolizumab (Keytruda)	Lung Cancer/Melano/Cervical/Head/ Neck Cancer/Castric/Hodgkins Lymphoma/Bladder/Liver
Durvalumab (Infinzi)	Lung Cancer/ Urothelial Cancer
Ipiliummab (Yervoy)	Malignant Melanoma, Kidney Cancer
Atezolizumab (Tecentriq)	Lung Cancer, Breast Cancer, Urothelial Cancer
Avelumab (Bravencio)	Genitourinary Cancer, Urothelial Cancer
Cemiplimab (Libtayo)	Cutaneous Squamous Cell Carcinoma (CSCC)

PRODUCT	MODE OF ACTION
NIVOLUMAB	PD1 INHIBITION
PEMBROLIZUMAB	PD1 INHIBITION
ATEZOLIZUMAB	PD-L1 INHIBITION
AVELUMAB	PD-L1 INHIBITION
DURVALUMAB	PD-L1 INHIBITION
IPILIMUMAB	CTLA4 INHIBITION
CEMIPLIMAB	QD1 INHIBITION

## **IMMUNE CHECK POINT INHIBITION**

#### **Adverse Events and Side Effects Management**

- Can cause immune related adverse events due to overstimulation of immune reactivity (3 out of 10 patients) or generation of auto immune phenomena.
- High fever/inflammatory reaction , skin, respiratory, gastrointestinal, etc. mild to life threatening.
- Patients should be made aware that they need to contact/hospital once a possible side effect occurs.

## **IMMUNE CHECK POINT INHIBITION**

### Resistance

### Overcoming Resistance

- Combination with chemotherapy, radiotherapy targeted therapies (e.g. tyrosine kinase inhibitors)
- ↑ Efficacy, ↓ Resistance

### Limitation

- Biomarkers
- Access
- Price

## **IMMUNE CHECK POINT INHIBITION**

- The Future?
- 1500 clinical trials in process.
- Expected to reach a 40 billion USD market by 2025.
- New hope for patients that used to have no alternative after chemo failed.
- Technology needs to be improved to identify biomarkers and patients most likely to benefit, reduce adverse events, improve access to more patients and find rational combinations.
- Other immune check points Future Targets

#### CANCER VACCINES

- Preventive: HPV vaccine, HepB vaccine
- Therapeutic : BCG vaccine- bladder cancer , Povenge(sipuleucel-T) for certain men with advanced prostate cancer).
- Many clinical trials ongoing for a range of therapeutic vaccines in various tumours

# 4. ATMP Drugs (Advanced therapy medicinal drugs)

- New class of medicinal drugs
- 3 Principal Categories
  - Medicines for gene therapy
  - Products based on somatic cell therapy
  - Tissue engineered products

Medicines referred to as "combined ATMPs" may incorporate a medical device.

ATMPs

- challenges and opportunities
- Challenges preparation, storage and prescription
  - licensing, processes, assessing cost-effectiveness

Opportunities - hope, opportunity and clinical optimism to diagnoses (diseases that have unmet needs/devastating prognoses).

- Gene Therapy
  - Incorporate genes that can bring about an effect that is diagnostic, prophylactic or therapeutic.
  - Insert in the body so called "recombinant genes (stretches of DNA from different sources and produced in a laboratory setting)
  - Objective of treating genetic disorders, cancer and chronic diseases.
  - Virus based gene therapies and cell based gene therapies.

(Virus as a vector)

(Donor cells undergoing genetic modifications)

- Products based on somatic cell therapy. These comprise either substantially manipulated cells or tissues in which their biological characteristics have been altered to produce actions different from their normal function.
- Tissue engineered cells
  - Based on modified cells/tissues with the objective of repairing, replacing and regenerating human tissue.

Name of ATMP	Type of ATMP	Indication	Product manufacture and administration	Efficacy (major outcome trials)
Atidarsagene autotemcel (Libmeldy)	Gene therapy medicinal product	Metachromatic leukodystrophy with mutations in the arylsulfatase A (ARSA) gene	<ul> <li>Autologous gene therapy manufactured with patters's own CD34-sitem cells, collected by leokapheresis or houe-marrow haveses, which are modified ex otou using a lentitrial vector to insert a functional ARSA gene;</li> <li>Single-dose administration.</li> </ul>	Besults indicate it is effective in modifying the disease course of early-onset metachromatic leukodystrophy in most patients
Autologous anti-EEI9- transduced CD3- cells [Tecartus]	Gene therapy medicinal product	Relapsed or refractory mantle cell lymphoma	<ul> <li>Junologous CAR-T cell therapy manufactured using the patient's own 7-hymphocytes collected by leukapheresis;</li> <li>The T cells are genetically modified ex otro using a retruited vector to produce anti-CDPB CAR T cells;</li> <li>The CAR T cells are expanded and infused back into patient;</li> <li>Single-dose andministration.</li> </ul>	In the phase 2 ZUMA-2 triat, after a minimum of "months of follow up. 93% of patients had an objective response. with 67% achieving complete response.
Axicabtagene ciloleucel (Yescarta)	Gene therapy medicinal product	Relapsed indiractory diffuse large B-cell lymphoma and primary [DLBC1) mechasitmal large B-cell lymphoma following two or more previous systemic treatments	Froduct manufacture is similar to that described for Tecartus     Single-dose administration.	In the phase 2 ZUMA-1 trial after a median follow up of 24 months, 74% of patients achieved an objective response and 54% a complete response
Tisagenlecleucel (KYMRIAH)	Gene therapy medicinal product	Relapsed or refractory B-cell acute (symphobiastic leokaemia (r/r ALL) in patients aged under 25 years Refractory DLBCL after more than 2 previous therapies	<ul> <li>Autologues CAR-T cell therapy manufactured using the patient's own T-lymphocytes collected by leukapteresis. The T cells are genetically modified ex utvo using a lentitiviral vector encoding an and CoUP CAR protein;</li> <li>Single-dose administration.</li> </ul>	<ul> <li>In the ELLINA trial, children and young adults with <i>cr</i> ALJ, had an overall remission rate of \$2,3%.</li> <li>In the IULE! trial, adult patients with DLBCL demonstrated an overall response rate 53% at a median follow-up of 40.3 months.</li> </ul>
Talimogene laherparepvec (Imlygic)	Gene therapy medicinal product	Adult patients with unresectable metastatic melanoma	<ul> <li>Produced by recombinant DNA technology in View cells:</li> <li>The exact mechanism of action is unknown, although when tallmogene is injected into melanoma. In causes tumor lysis and release of tumor-derived antigens. This together with virally derived granulosyte: macrophage colory-stimulating factor (SM-CSF) promotes an anti-tumor limmune response.</li> </ul>	In the OPTIM study, talianogene Laberganepixee monotherapy versus GM-CSF showed a statistically significant durable response rate (19%, vs. 1,4%) and overall response rate (19%, vs. 1,4%). Mediat overall survival was 23.3 versus 18.9 months. 50 patients (65%) vs.1 patient (67%) achieved complete response in each group
Autologous human corneal epithelial cells (Holoclar)	Tissue-engineered medicinal product	Adult patients with modecate to severe limbol stem cell deficiency	<ul> <li>Autologous limbal stem cells. Collected at biopsy, expanded and implanted into the cornea:</li> <li>Process takes several weeks.</li> </ul>	The HLSTMOI trial reported 72.1% of patients had successful Holoclar transplant at 12 months after therapy
Voretigene neparvovec (Luxuarna)	Gene therapy medicinal product	Inherited retinal dystrophies caused by RPEG5 gene mutations	Extracted from naturally occurring adeno- associated virus and recombinant DNA techniques	The phase 3 301 study reported improvement in the visual acuity of at least 0.3 logMAR in 55% of first-treated eyes and 20% of second- treated eyes after 12 months.
Autologous CD34- enriched cell fraction containing CD34- cells transduced with retruviral vector encoding for human adenosine deaminase cDNA sequence (Strimvelis)	Gene therapy medicinal product	Adenosine deaminase deficiency (severe combined immunodeficiency)	Autologues bune-marrow-derived cells (CD34- cells) collected and modified to make functional adenosine decaminase enzyme: Single-dose administration.	The ADIII56II trial reported a IDO's survival rate at 3 years
Autologous chondrocyte implantation (ACI) using chondrosphere (Spherox)	Tissue-engineered medicinal product	Symptomatic articular cartilage delects of the knee	<ul> <li>Patient's own chondrocytes isolated from healthy cartilage then cultured in vitro fur autologous use;</li> <li>Entire process takes six to eight weeks.</li> </ul>	A phase 3 licensing study demonstrated the non-inferiority of ACI (compared with microfracture) at 60 months follow-up
Onasemnogene abeparvovec (Zolgensma)	Gene therapy medicinal product	Spinal muscular atrophy	Derived from human embryonic kidney cells by r-DNA technology;     Single-dose administration.	In the AVXS-101-CL-303 study, 21/22 patients survived event-free (without permanent ventilation) to -10.5 months of age and 20 survived to 18 months of age

Table 1: Type, mechanism of action, indication, manufacture and efficacy of ATMPs licensed in the UK

# **ATMPS**

#### SOURCE: PHARMACEUTICAL JOURNAL 12 AUG 2022

- Future of medicine
- ATMPs have already delivered exciting outcomes and promise to deliver more in the future
- Life changing opportunities for many patients
- Challenges and opportunities (clinical, regulatory, health economics, quality)
- Prohibitive cost

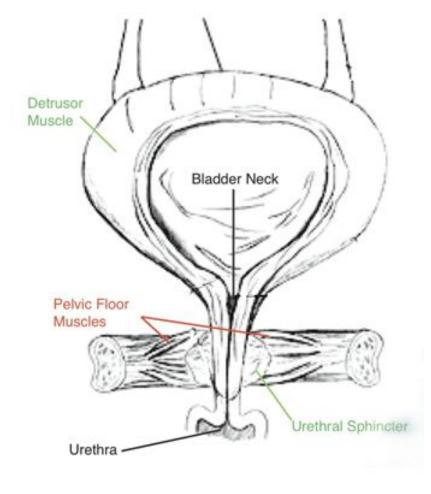
## **MANAGEMENT OF URINARY INCONTINENCE**

# 5. URINARY INCONTINENCE

## **TYPES OF URINARY INCONTINENCE**

- STRESS INCONTINENCE
- URGE INCONTINENCE
- OVERFLOW INCONTINENCE
- MIXED INCONTINENCE (A COMBINATION OF URGE/STRESS INCONTINENCE)
- OTHER FORMS (E.G NOCTURNAL ENURESIS)

# THE BLADDER MECHANISM



# **STRESS INCONTINENCE**

- CAUSED BY AN INCOMPETENT URETHRAL SPHINCTER THAT ALLOWS LEAKAGE OF URINE WHEN PRESSURE IS RAISED IN BLADDER SUDDENLY (E.G EXERCISING, LIFTING, COUGHING, ETC)
- CAUSES OF URETHRAL SPHINCTER INCOMPETENCE INCLUDE DIRECT DAMAGE TO THE PELVIC FLOOR MUSCLES (OFTEN ASSOCIATED WITH CHILDBIRTH), POST MENOPAUSAL OESTROGEN DEFICIENCY AND IN MEN PROSTATECTOMY OPERATIONS
- AGGRAVATED BY WEAK PELVIC FLOOR MUSCLES, OBESITY, CHRONIC COUGHS, ALPHA BLOCKING DRUGS (WHICH RELAX THE URETHRAL SPHINCTER), PREMENSTRUAL HORMONE FLUCTUATIONS AND EXERCISE

## **URGE INCONTINENCE**

- CAUSED BY OVERACTIVITY OF THE DETRUSOR MUSCLE (BLADDER WALL)
- MANIFESTED AS URINARY URGENCY AND/OR FREQUENCY WITH OR WITHOUT INCONTINENCE, AND AS NOCTURIA
- DETRUSOR HYPERACTIVITY MAY BE IDIOPATHIC BUT IT MAY HAVE A NEUROPATHIC ORIGIN SUCH AS BRAIN INJURY OR CEREBROVASCULAR ACCIDENT
- CAN BE AGGRAVATED BY ANXIETY, ALCOHOL, ETC

## **OVERFLOW INCONTINENCE**

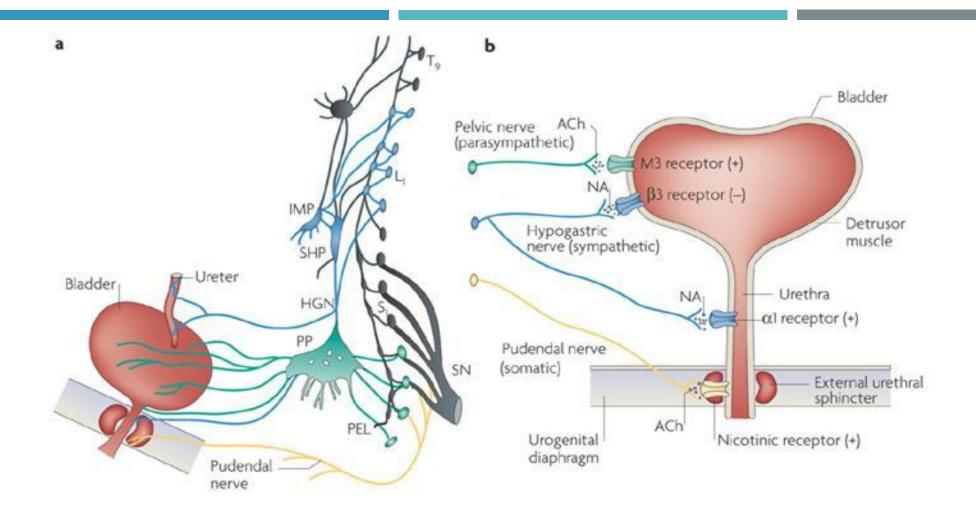
 PATIENT WILL PROBABLY HAVE NOCTURIA AND REPORT PASSIVE DRIBBLING OF URINE, FREQUENCY, INCOMPLETE BLADDER EMPTYING

 A COMMON CAUSE IS OUTFLOW OBSTRUCTION DUE TO BENIGN PROSTATIC HYPERTROPHY (BPH) OR CANCER OF THE PROSTATE

# PHARMACOLOGICAL CAUSES

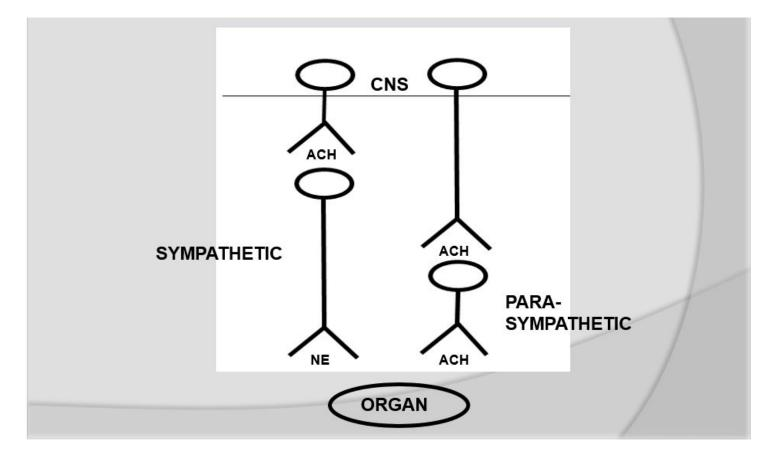
- ANY INCONTINENT PATIENT SHOULD HAVE THEIR MEDICATION REVIEWED TO CHECK WHETHER SIDE EFFECTS OF DRUGS ARE A CONTRIBUTING FACTOR TO THEIR PROBLEM
- THESE INCLUDE FOR EXAMPLE ALPHA BLOCKERS, DIURETICS

 CAFFEINE MAY AGGRAVATE DETRUSOR OVERACTIVITY AND ALCOHOL CAN CAUSE DIURESIS, BOTH LEADING TO URGE INCONTINENCE



Nature Reviews | Neuroscience

## **DUAL INNERVATION OF URINARY BLADDER**



# **MANAGEMENT OF URGE INCONTINENCE**

- DECREASING CAFFEINE AND ALCOHOL INTAKE
- PELVIC FLOOR EXERCISES
- BLADDER RETAINING (PATIENTS ENCOURAGED TO KEEP A BLADDER RECORD CHART WHICH RECORDS WHEN URINE IS PASSED NORMALLY AND ANY LEAKAGE) – AIM IS TO INCREASE TIME BETWEEN VISITS OR VOLUME PASSED EACH TIME
- DRUG THERAPY: MOST EFFECTIVE DRUGS ARE ANTICHOLINERGICS WHICH RELAXES DETRUSOR MUSCLES
- OPTIONS INCLUDE: OXYBUTYNIN, TOLTERODINE, SOLIFENACIN AND TROSPIUM
- MANY PATIENTS BENEFIT WITH A LOW DOSE, TO FACILITATE TOLERANCE AND GRADUALLY INCREASING UNTIL MAXIMUM EFFECT IS ACHIEVED
- SIDE EFFECTS INCLUDE RETENTION, DRY MOUTH, CONSTIPATION, ETC
- NEWER DRUGS SUCH AS TOLTERODINE, TROSPIUM, SOLIFENACIN ARE MORE SELECTIVE FOR THE BLADDER( M3 MUSCARNINC RECEPTORS). HENCE LESS SYSTEMIC SIDE EFFECTS
- ANTICHOLINERGIC DRUGS SHOULD BE USED WITH CAUTION IN ELDERLY AS THERE IS AN INCREASED RISK OF DEMENTIA.THOSE WHICH DO NOT CROSS THE BBB OR HAVE A LOW PERMEABILITY SHOULD BE PREFERRED.

# MANAGEMENT OF OVERFLOW INCONTINENCE (OUTFLOW OBSTRUCTION)

- ENLARGED PROSTATE (BPH) CAN BE TREATED BY DRUGS
  - 1. ALPHA BLOCKERS (ALFUZOSIN), TAMSULOSIN, ETC)
  - 2. 5-ALPHA REDUCTASE INHIBITORS (FINASTERIDE, DUTASTERIDE)
- SURGERY

# **MANAGEMENT OF STRESS INCONTINENCE**

- PELVIC FLOOR EXERCISES (FOR WOMEN AND FOR MEN POST-PROSTATECTOMY)
- ELECTROTHERAPY ADMINISTERED BY A COMPETENT CONTINENCE NURSE
- SURGERY
- DRUG THERAPY
  - 1. ORAL OR TOPICAL OESTROGEN REPLACEMENT IN POST MENOPAUSAL WOMEN
  - 2. DULOXETINE NOVEL AND FIRST AGENT IN THE MANAGEMENT OF URINARY STRESS INCONTINENCE

# DULOXETINE

- SEROTONIN AND NORADRENALINE REUPTAKE INHIBITOR BLOCKING THE UPTAKE OF THESE NEUROTRANSMITTERS IN THE SPINAL CORD
- THIS INCREASE IN THE NEUROTRANSMITTERS STIMULATES INCREASED ACTIVITY OF THE NERVE THAT STIMULATES THE URETHRAL SPHINCTER

 CONTRACTION OF THE SPHINCTER AT THE OPENING OF THE BLADDER, PREVENTING LEAKAGE OF THE URINE DUE TO PHYSICAL EXERTION

A NEW DRUG FOR OVERACTIVE BLADDER (URGE INCONTINENCE)-(BETMIGA, MIRBERON) "HOW IT WORKS"

- MIRABEGRON IS THE FIRST B3 ADENOCEPTOR AGONIST TO BE MARKETED
- IT'S LIKELY THAT MIRABEGRON EXERTS ITS EFFECTS VIA A DUAL MECHANISM BOTH DIRECTLY ON THE BLADDER SMOOTH MUSCLE AND ALSO VIA THE SENSORY NERVOUS SYSTEM
- BY STIMULATING B3 RECEPTORS, IT INCREASES LEVEL OF CYCLIC AMP AND LEADS TO RELAXATION OF DETRUSOR MUSCLE
- MAIN ADVANTAGE IS LACK OF MUSCARINIC SIDE EFFECTS

#### **EVIDENCE**

MIRABEGRON APPEARS TO BE MORE EFFECTIVE THAN PLACEBO IN TRIALS IN TERMS OF REDUCTION OF INCONTINENCE EPISODES AND MICTURITIONS BUT THE DIFFERENCE IS NOT STATISTICALLY SIGNIFICANT COMPARED TO TOLTERODINE

#### **ADMINISTRATION**

- ONCE DAILY WITH OR WITHOUT FOOD
- 50mg DAILY RECOMMENDED FOR MOST ADULT PATIENTS

#### SIDE EFFECTS (IN TRIALS)

- URINARY TRACT INFECTION (5.9%)
- HEADACHE (4%)

#### **MARKETING AUTHORISATION**

- AVAILABLE IN JAPAN AND US FOR OVER A YEAR
- RECENTLY REGISTERED IN UK
- SO FAR, IT APPEARS TO HAVE VERY FEW SIDE EFFECTS
- PRACTICALLY NO ANTIMUSCARINIC SIDE EFFECTS
- THE SUMMARY OF PRODUCT CHARACTERISTICS LISTS URINARY TRACT INFECTIONS AND TACHYCARDIA AS THE MOST COMMON SIDE EFFECTS (THE LATTER AFFECTING 1.2% OF PATIENTS)

# **PLACE IN THERAPY**

 IT IS LIKELY THAT MIRABEGRON WILL START AS AN ALTERNATIVE TO PATIENTS WHO FAIL OR CANNOT TOLERATE ANTIMUSCARINIC TREATMENT

- IT COULD BE USED FIRST LINE
- IT MIGHT ALSO BE USED IN THE FUTURE IN COMBINATION WITH ANTIMUSCARINIC (BUT FURTHER STUDIES AWAITED)

#### NICE RECOMMENDS MIRABEGRON AS A POSSIBLE TREATMENT FOR SYMPTOMS OF OVERACTIVE BLADDER IN SOME PEOPLE FOR WHOM THE "ANTIMUSCARINIC DRUGS" DO NOT WORK, ARE NOT SUITABLE FOR, OR HAVE UNACCEPTABLE SIDE EFFECTS.

(TYPICALLY, 30% OF PATIENTS CANNOT TOLERATE THE SIDE EFFECTS OF ANTIMUSCARINIC DRUGS OR FIND TREATMENT TO BE INEFFECTIVE)

#### MISCELLANEOUS BREAKTHROUGHS

a) Expanded indications for SGLT2 inhibitors

Dapagliflozin (Forxiga), empagliflozin (Jardiance) and Canaligflozin (Invokana)

Heart failure, chronic kidney disease

#### **MISCELLANEOUS BREAKTHROUGHS:**

- BTK (Bruton Tyrosine Kinase) inhibitors Cancer( eg ibrutinib)-targeted therapy
- CDK inhibitors (cycline dependent kinase inhibitors) breast cancer( eg palbociclib, ribociclib)-targeted therapy
- JAK inhibitors
- Inclisiran (Leqvio) LDL reduction
- Zolgensma (gene therapy SMA (spinal muscular atrophy)

# THE FUTURE

- Precision medicines/targeted therapies
- Biological medicines/small molecules
- ATMPs
- CNS and oncology decade
- AI/ New Technologies/ Innovations



# Thank you